







Avalanche protection systems are designed on a site-to-site basis to protect infrastructure, utilities, buildings, reforestation, and lives from avalanches. Unlike other mitigation methods such as control through triggering with explosives, these static defence structures help to prevent snow avalanches from starting in their first stage of occurrence.

Avalanche Protection

Safety without Compromise

Avalanche Protection System

In avalanche protection, three areas of avalanche-prone slopes are identified during the assessment of risk (refer to Figure 1):

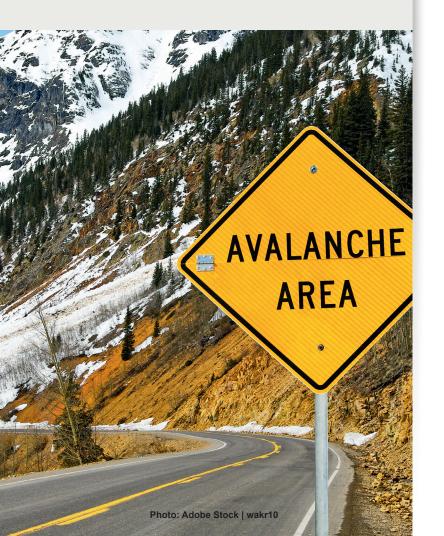
Initiation zone: area where the avalanche develops and releases

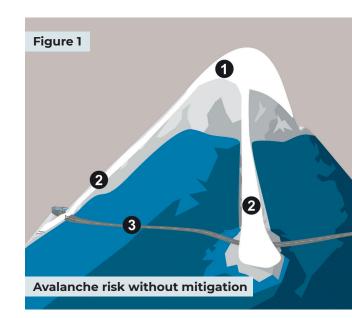
Avalanche track: path of movement of the avalanche from the starting point to the area of deposition

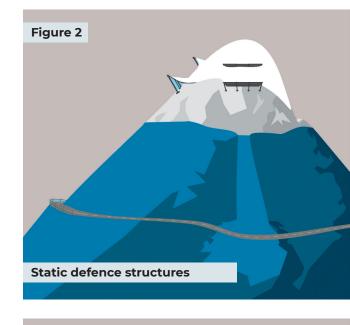
Elements at risk: e.g. infrastructure buildings, buildings, ski resorts

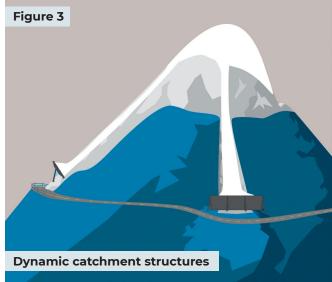
The use of avalanche protection systems has a long history. Snow nets, snow rakes and steel snow bridges are installed in the initiation zones to prevent avalanches from forming (refer to Figure 2).

In addition to these static defense structures, snow catchment fences, such as the SNOWCATCHER have been used in recent years, which effectively reduces the run-out length of an avalanche (refer to Figure 3). Such systems are often more cost effective for protecting linear infrastructure, buildings, tourist areas and infrastructure, where large initiation zones maybe too costly to appropriately mitigate.











Snownets



Snow nets prevent the development of avalanches by giving structural support to the snow mass in initiation zones having medium to large snow depths. This is in contrast to other approaches such as artificial release methods - e.g. using explosives – that initiate smaller avalanches before the hazard grows to an unmanageable size.

The advantage of stopping the development of an avalanche, as in the case of snow nets, is that it is weather-independent and for the most part, requires no action or decision making process once implemented. In scenic areas, snow nets are often chosen as an alternative to heavy steel or concrete structures, as they have less aesthetic impact.

Snow nets are dimensioned, constructed and produced according to the applicable standards and guidelines (e.g. ONR 24806, EN 1993, EN 1090).

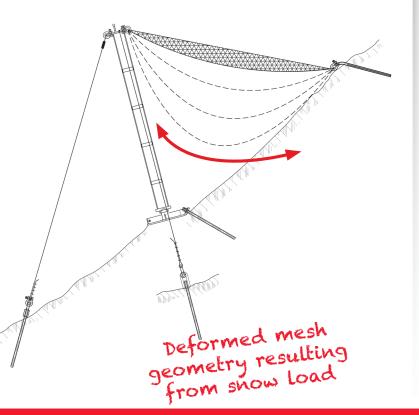
Access to heavy machinery in these areas is usually not possible, hence the assembling of avalanche systems is done manually with helicopter support for delivering net packages, ropes, and other small parts.






In summary, snow nets have the following advantages after professional planning and installation:

Nearly maintenance-free systems
Weather-independent protection
Possible reforestation of the avalanche track and deposition zone
Elimination of the danger in initiation zone
No costly construction of access roads required
No exposure of human lives to avalanche-prone situations
Low aesthetic impact on landscape
Additional rockfall protection





Snowrakes



Flexible-net snow rakes are similar to snow nets as they are installed in potential initiation zones to prevent avalanches from developing.

However, snow rakes are a lightweight alternative in wooded areas and areas with low snow depths. Like other static defense structures, these systems also function independently of the weather and do not require action or a decision making process in an avalanche hazard situation.

Flexible-net snow rakes are dimensioned, constructed and produced according to the applicable standards and guidelines (e.g. ONR 24806, EN 1993, EN 1090).

For assembling, the material is typically transported by hand to the installation site so that deforestation is not required. Wherever access is favorable, installation can also be supported by heavy machinery.

Furthermore, the areas with vegetation that were damaged by avalanches can be reforested.





Fingle installation for Low snow depths

After proper professional planning and installation, snow rakes have the following advantages:

Little or no clearing measures required
Nearly maintenance-free systems
Weather-independent protection
Possible reforestation of the avalanche track and deposition zone
Elimination of the danger in initiation zone
No costly construction of access roads
No exposure of human lives to avalanche-prone situations
Low aesthetic impact on landscape
Additional rockfall protection



Snow Catchmentfences



Snow catchment fences such as the SNOW-CATCHER do not prevent the initiation of avalanches but instead interact with an avalanche in the run-out or deposition zones, to slow the avalanche and bring it to a standstill. This shortens the destructive reach of avalanches.

These systems are more cost efficient in protecting isolated elements at risk within an avalanche path or even wide areas where the prevention of avalanche formation in the initiation zone would be too costly.

Since the systems are constructed closer to the objects being protected, they have no impact on scenically sensitive areas on high slopes. In addition, the installation and maintenance can be more efficiently implemented due to their proximity.

In general, catchment fences have a higher maintenance requirement than snow nets and snow rakes. Since, after a major event, the snow mass must be cleared and the system must be reset for further events.

Compared to avalanche dams, catchment fences require less construction space. Thus, a larger area is available for the controlled interception and deposition of the avalanche.







In summary, snow catchment fences have the following advantages after professional planning and installation:



Transport and Installation



After aligning the posts and installing the suspension and retention ropes, Omega-Nets are pulled open like a curtain and connected together with shackles. Posts and base plates of a snow net system with ball joint - coupling on the post foot and ball on a base plate. Saddle plate with the mounting tube on the post head for easy net installation.

Pre-flight preparation and compact packages allow quick installation and reduces flight times which together mean a more cost efficient installation.

Omega-Nets are delivered in packages that enable easy connection to the suspension ropes by leading the ropes through the nets without the use of shackles.







www.terrearmeeindia.com | www.trumer.cc | E: infoasia@terre-armee.com

- Products designed, manufactured and qualified by Trumer
- Projects engineered, operated and serviced by Terre Armée

Neither this brochure/leaflet nor its text, illustrations, drawings or any part thereof, may be reproduced, stored in a retrieval system, photocopied, recorded or transmitted in any form, whether electronic or otherwise, without the consent of Terre Armée and Trumer.

Descriptions and some illustrations contained in this catalogue are from computer generated imagery and actual product may differ wholly or partially. The images are only for static representation of the actual product. Terre Armée and Trumer Management cannot be held liable for any inaccuracies of description or illustration and reserve the right to change specifications without notification.